

Datasheet

ADA-1040A

Addressable converter baud rate and data format RS-232 to RS-485/RS-422



APPLICATION

ADA-1040A addressable converter enables adding the address to RS-232 interface not addressable device, this solves the problem of connecting these devices to multipoint RS-485 bus. At the same time the converter makes conversion of RS-232 standard to RS-485/RS-422 with the possibility of interference with the format of transmitted data. Depending on the configuration can be adjusted: baud rate, number of data bits, parity or no parity and number of stop bits - the setting can be different for RS-232 or RS-485/RS422 ports.

ADA-1040A does not require power supply from RS232 port, supports asynchronous data transitions rate up to 230,4 kbps. The converter has DB-9F (female) socked for RS232 connection and screw terminal block for GALVANIC ISOLATION connection of power supply and RS485/RS422 bus. Connector DB-9F is made like DCE, it let connect converter to other device using the extension cable RS232 (typical cable for modem connection) without crossing TX with RX.

Converter uses RX, TX, GND signals of RS232 for operating, connected via DB-9F connector. RTS signal of RS232 interface is used for data flow control type: RTSON, RTS-TOGGLE, RTS-OFF and CTS signal is not use, DTR signal is connected with DSR.

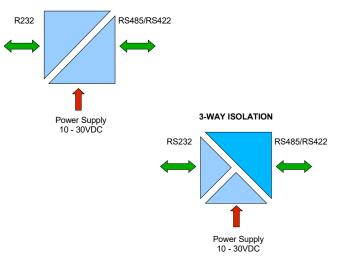
Surge protection on each RS485/422 lines, has been made on the base of diode suppressors and fuses.

TECHNICAL DATA

Transmission Parameters			
Interface	RS-232	RS-485/RS-422	
Connector	DSUB-9 Female	Screw terminal block - max. Ø 2,5mm²	
Max. Line length	15 m	1200 m	
Max. number of connected device	1	32 / 2	

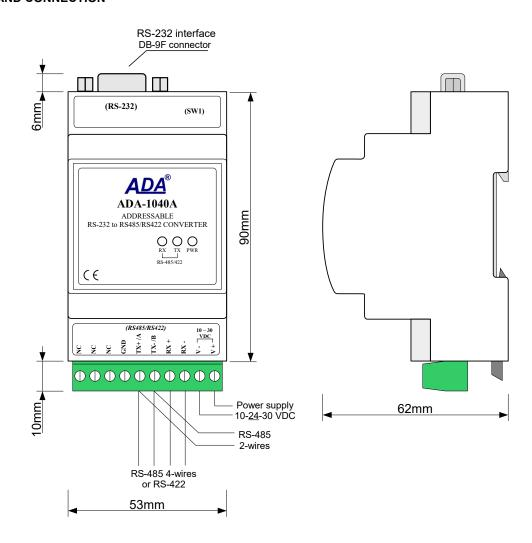
Transmission line	DB9F/DB9M multicore cable 9x0,34 shielded or 9-pair twisted cable, UTP 9x2x0,5 (24AWG) shield inside large interferences STP 9x2x0,5 (24AWG).	1-pair or 2-pair twisted cable, UTP Nx2x0,5 (24AWG), shield inside large interferences STP Nx2x0,5 (24AWG)
Standards	EIA-232, CCITT V.24	EIA-485, CCITT V.11
Max. baud rate	230,4 kbps	
Transmission type	Asynchronous full duplex, half duplex.	
Optical Signalization	PWD – green LED power supply, RX - red LED data receiving on RS485/RS422, TX - yellow LED data transmission via RS485/RS422.	
	Electrical Parameters	
Power requirements	10 - <u>24</u> – 30 V DC	
Power Cable	Recommended length of power cable – up to 3m	
Power	<2W	
Protection from reverse power polarization	YES	
Galvanic Isolation	1kVDC or 3kVDC - between power circuit and RS-232 and RS485/422 signal lines (depend on version)	
Optoisolation	3kV - between signals lines RS-232 and RS-485/422	
Electromagnetic compatibility	Resistance to disruptions according to the standard PN-EN 55024. Emission of disruptions according to the standard PN-EN 55022.	
Safety requiring	According to the PN-EN60950 norm.	
Environment	Commercial and light industr	ial.
	Environmental Parameters	}
Operating temperature	-30 ÷ 60°C	
Humidity	5 ÷ 95% - non-condensing	
Storage temperature	-40 ÷ 70°C	
	-40 ÷	70°C
	Casing	70°C
Dimensions (W x D x H)	Casing	70°C nm x 62 mm
Dimensions (W x D x H) Material	Casing 53mm x 90r	
	Casing 53mm x 90r PC/	nm x 62 mm
Material Degree of casing	Casing 53mm x 90r PC/	nm x 62 mm ABS
Material Degree of casing protection Degree of terminal	Casing 53mm x 90r PC/	nm x 62 mm ABS
Material Degree of casing protection Degree of terminal protection	Casing 53mm x 90r PC/.	nm x 62 mm ABS 40
Material Degree of casing protection Degree of terminal protection Weight	Casing 53mm x 90r PC/. IP IP 0,11 DIN EN50022,	nm x 62 mm ABS 40 20

2-WAY ISOLATION

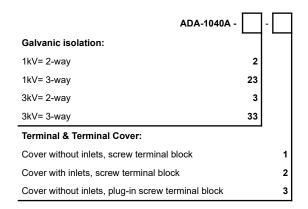




DIMENSIONS AND CONNECTION



VERSIONS



Order example:

Product Symbol: ADA-1040A-23-3

23 - galvanic isolation: 1kV= 3-way,

3 - cover without inlets, plug-in screw terminal block